20 Effective strategies to boost student interaction in class



Wooclap Guide

Attention

It is impossible to learn if one doesn't pay attention to what needs to be learned. As a teacher, it is important to **capture and maintain students' attention** throughout the presentation by incorporating moments of interactivity.

With diverse **interactive questions**, Wooclap helps grasp and sustain the participant's attention during the entire presentation. Additionally, posing questions at various moments during the presentation can incite the **audience** to be **attentive**, as they won't know when they will be questioned nor the subject of the question.

Active Engagement

To retain information, it's not enough to passively listen to a presentation. It's essential to **foster students' involvement** by **asking questions**, thus encouraging them to actively participate encouraging them to make hypotheses, and more...

Wooclap **promotes active engagement** by enabling participants to become involved during a presentation, whether **in-person or remotely.** Thanks to the numerous interactive questions such as polls, quizzes or word clouds, students are encouraged **to think critically**, and **interact in real time** with the presented information, thus staying engaged throughout the entire session.

Feedback


Who said we shouldn't make mistakes? Errors can be beneficial if we understand why they were made. This is why **feedback on errors** is crucial for better learning and improved retention of information

With Wooclap, students can receive **immediate feedback** on their answers, allowing them to quickly **understand** the material and **correct their mistakes**. Teachers can also easily **analyze all the results** from their students, question by question, once the event has ended.

Consolidation

Becoming acquainted with new information or new skills is only the first step: for learning to become ingrained, it needs to be **consolidated** in order to allow immediate, almost subconscious recovery.

Teachers can facilitate this consolidation throughout the pedagogical interaction with the students. For instance; you can **start a session with a few questions** to review previously covered material. Later in the course, participant-paced quizzes can be used to emphasise specific information or to evaluate the understanding of students in their asynchronous learning.



Wooclap is an **interactive and** collaborative platform that engages students through more than 20 question types, ranging from MCQs to Word Clouds and Brainstorming.

To better understand the different types of Wooclap questions, here is a detailed guide of the various question types available and their benefits for presenters and participants.

Why Wooclap?

Stanislas Dehaene, a cognitive psychologist, neuroscientist and professor at Collège de France, has studied the main factors that promote successful learning. He has identified 4 pillars : attention, active engagement, feedback and consolidation.



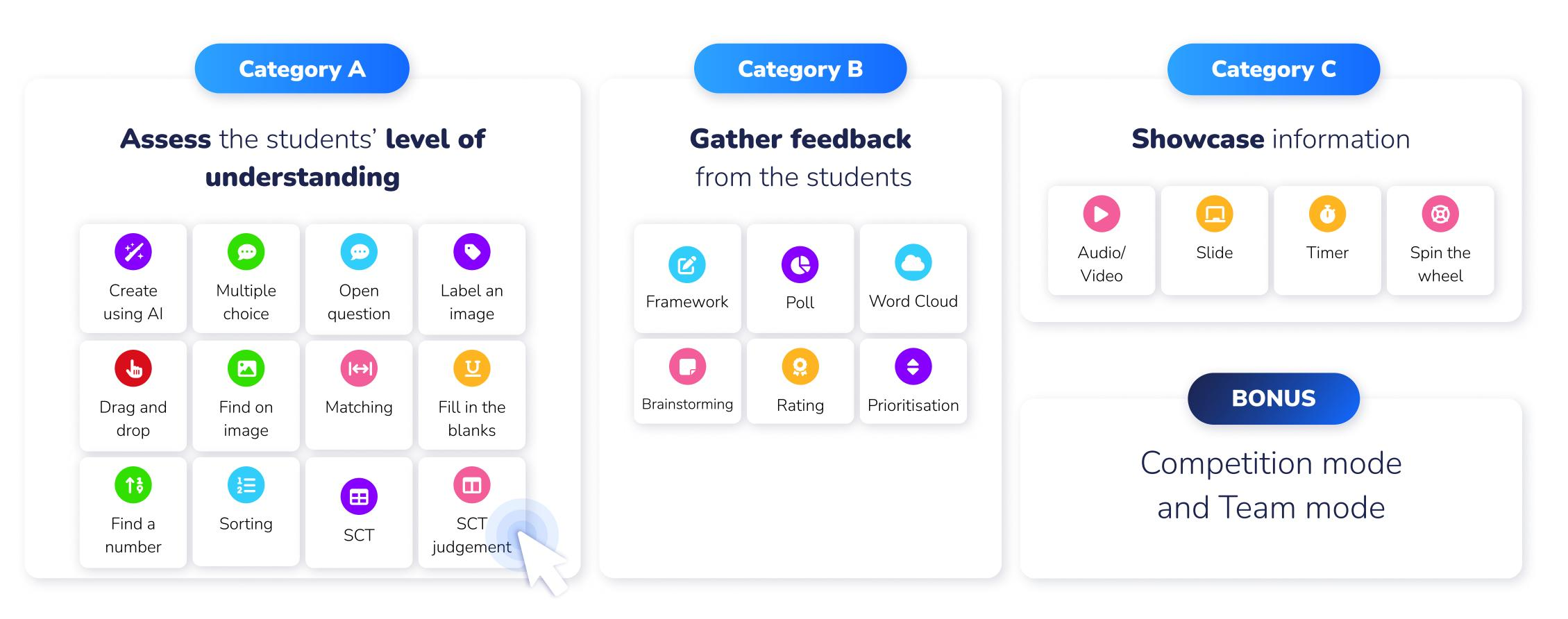
With Wooclap, you can easily put the 4 pillars of learning in practice :





Table of contents

The activities can be divided into 3 different categories







Assess your students' level of understanding

W Return to the table of contents



211





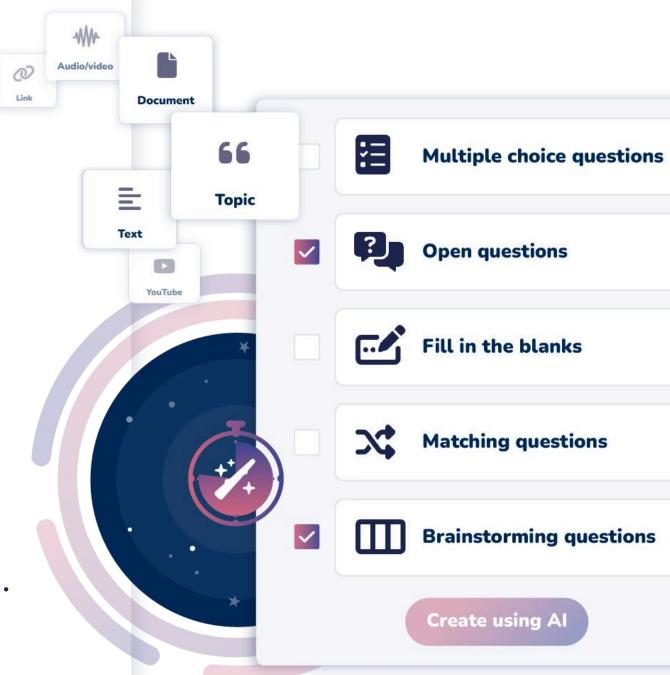
ALL DO

Create your questions using AI

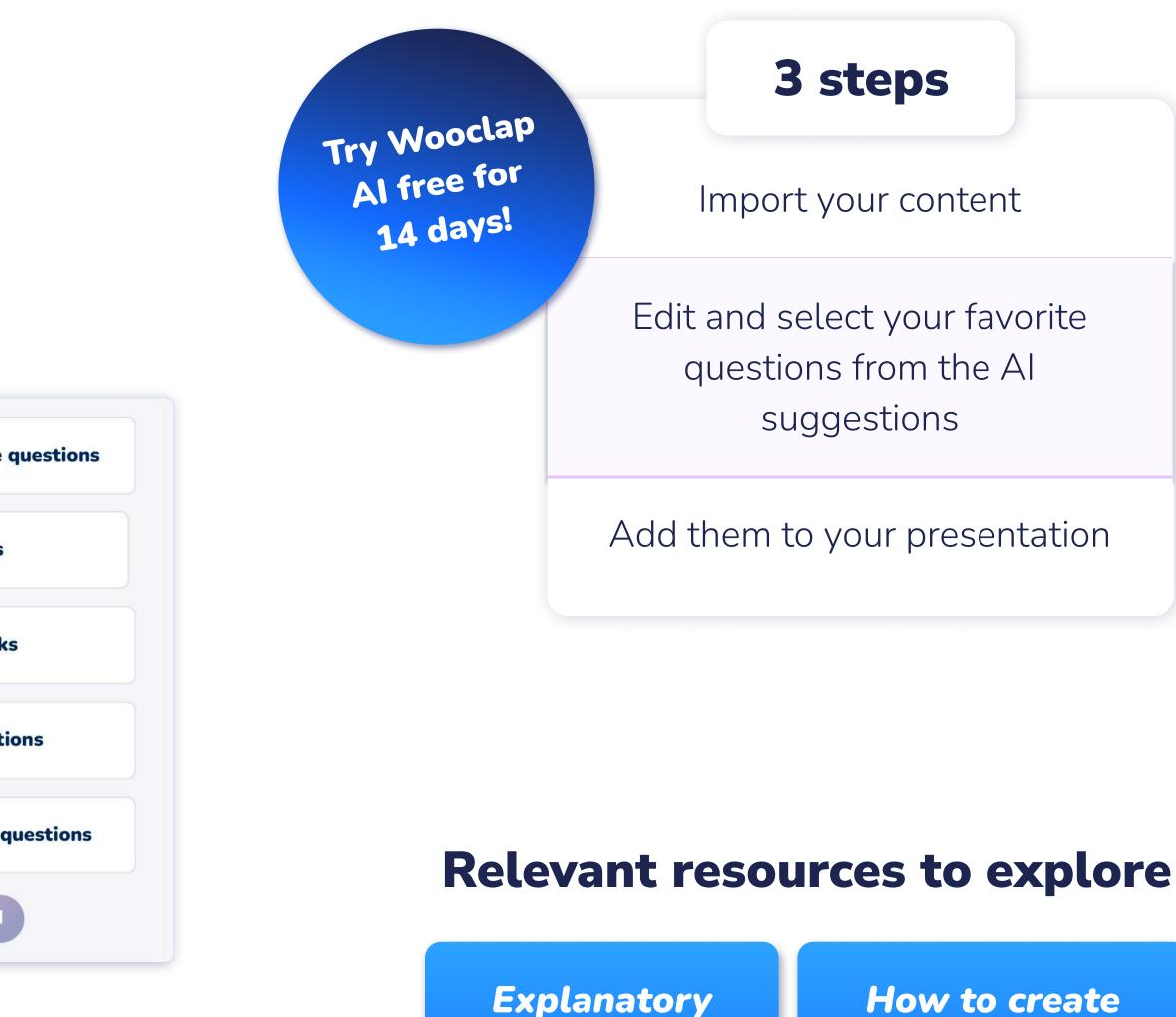
+/+

Our <u>AI technology</u> allows you to generate engaging Multiple choice, polls, open questions, fill in the Blanks, Matching, and Brainstorming in just seconds.

Gone are the long hours spent trying to come up with questionts and agonizing over all the possible answers.



LEARN MORE



page on

Wooclap AI

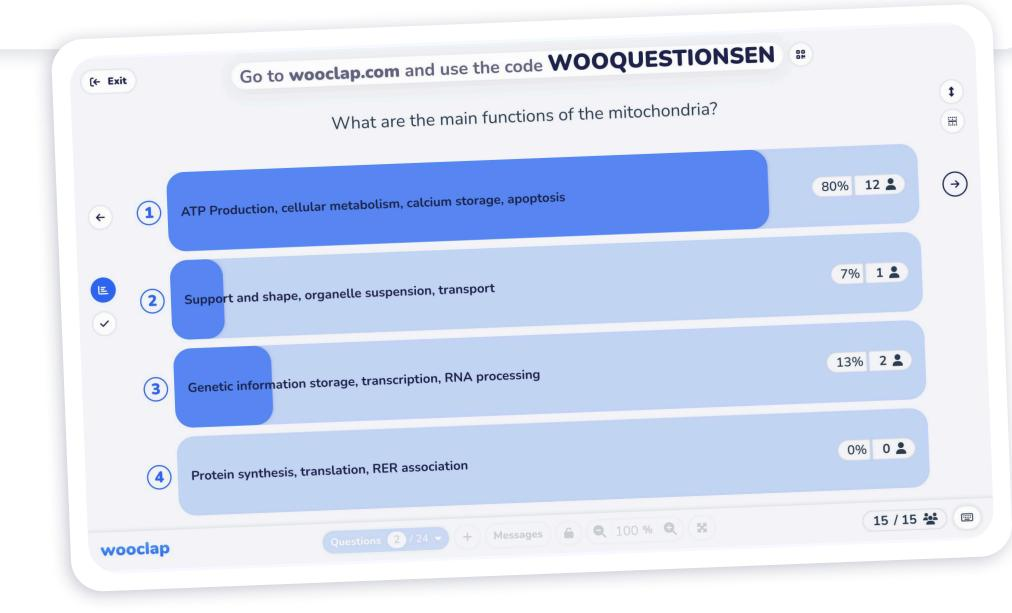
How to create a question with Wooclap AI





MCQ

An MCQ, or <u>Multiple-Choice Question</u>, is a type of assessment where a question is posed and respondents choose the correct answer(s) from several provided options.



Easily evaluate the understanding of the group	Assess studer comprehensio subject
Increase interactivity in training sessions, classes, workshops, seminars, etc.	
	Cre MCQ with th
Evoloro moro	resources





Open question



An <u>open question</u> is a type of inquiry that allows respondents to answer in their own words without being limited to predefined options, encouraging detailed and elaborate

responses.

(in a multin	restoring nature	reforestation
	try going vegan	using sustainable alternatives	using public transport		
	3Rs	reduce plastic usage	Reduce meat consumption		

Explore more resources


Open question Explained

How to create an **Open question**

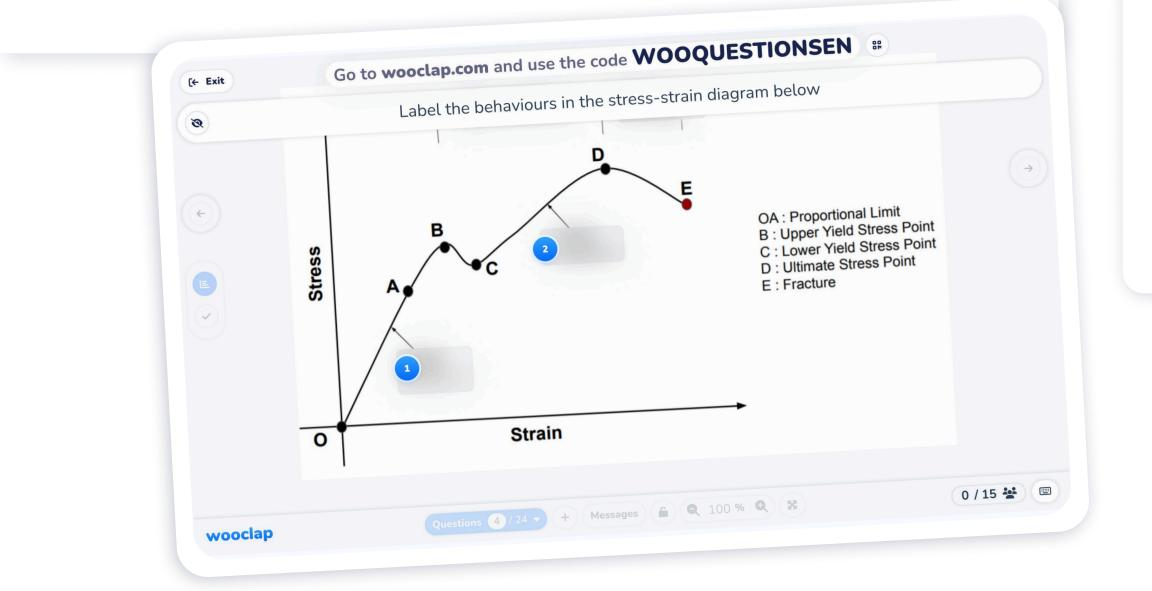
		What are th	e benefits?	
	As a	a teacher	As a studen	t
	ovides a cle udents' und	earer picture of erstanding	Promotes higher-order skills	thinking
	sesses stud d solutions	dents' original ideas	Develops clear and coh articulation of thoughts	
mi	npoints area sunderstan aching	as of ding for targeted	Engages students in ex and expressing knowle	
			BORUS Create your Open Questions with the help of Al	



Label an image



The Label an image question allows students to identify and mark specific parts or features on an image, often used to test knowledge in subjects like biology, geography, and anatomy.



What are the	benefits?
As a teacher	As a student
Allows teachers to evaluate students' ability to recognize and understand visual information and spatial relationship	Supports visual learners by allowing them to demonstrate knowledge through images rather than text alone
Makes assessments more interactive and engaging, which can help maintain students' interest and attention	Helps students apply theoretical knowledge to practical, real-world scenarios, enhancing their comprehension and retention

Explore more resources

How to create a Label an image question

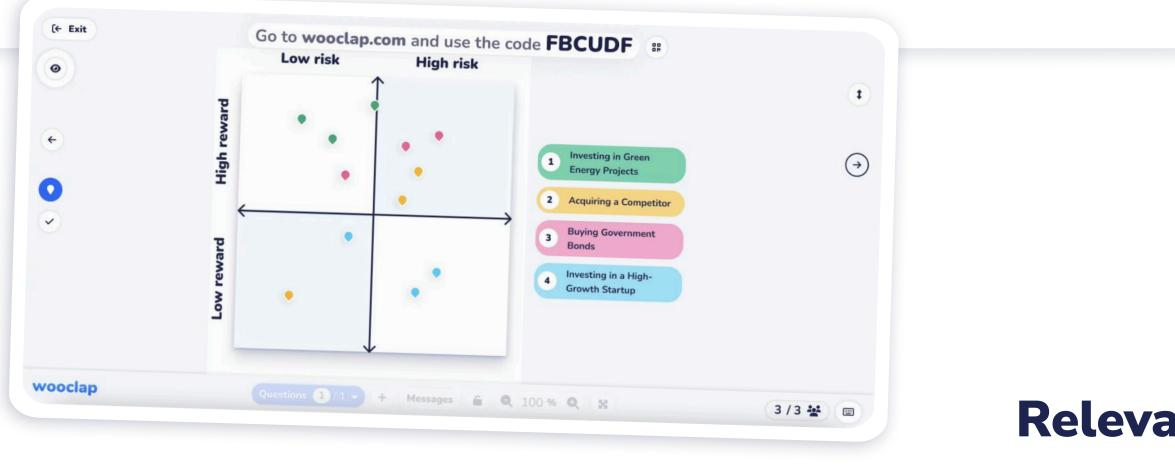




Drag and drop



The **Drag and drop** question allows you to assess your learners' knowledge by letting them place various elements onto an image.



Explanatory page on Drag and drop question

How to create a Drag and drop question

What are the benefits?					
As a presenter	As a participant				
Check participants' visual understanding	Be challenged on your ability to place elements on an image				
Offer a visual recognition exercise to your learners					

Relevant resources to explore

Wooclap article

"Facilitate Group Reflection with" the New Drag and drop Question"

Wooclap article

"Drag and Drop, a new way to check visual understanding"







Find on image



The Find on Image question requires respondents to locate and identify specific elements or areas within an image, often used to test observational skills and understanding of spatial relationships.



Find on image question Explained

What are the	e benefits?
As a teacher	As a student
Checks students' ability to identify details in images.	Helps connect visual information with course conte
Makes evaluations more interactive and interesting	Encourages practical application of learned materia

Explore more resources

How to create a Find on image question

Wooclap model

"Ice-breaker in a small group"

Wooclap model

"Ice-breaker in a large group"





Matching



The Matching question type asks students to connect items from two lists, like matching terms with definitions or concepts with examples, to show they understand the relationships between them.



What are the benefits?					
As a teacher	As a student				
Quickly evaluates students' understanding of key relationships between concepts	Helps students reinforce and recall relationships between concepts				
Can cover a wide range of content in a single question, assessing multiple connections at once	Breaks down complex information into manageable pairs, making it easier to learn and remember				

Explore more resources

Matching question	How to create
Explained	Matching question





Fill in the blanks

The Fill in the blanks question type asks students to complete a sentence or statement by providing the missing word or phrase.

		0010	octap	.com and us	e the co	de WUU	QUESTION	SEN III		
				Complete t	his defi	nition of Cyt	toplasm			
(
				The n	ost frequ	ent answers are	e			
8	Cyt	oplasm is a thick so	olution th	nat 1 each cell	and is end	losed by the 👩	2.			
		1					-			
~			↓ <u>₹</u> 6 ≜		J.₹					
	4		2	 cell membrane cell wall 						
			1	Z. Cell Wall	4				•	
		4. encapsulates 1	_							

What are th	e benefits?
As a teacher	As a student
Allows teachers to evaluate students' ability to remember and apply specific information	Encourages students to actively retrieve information, which strengthens memory and understanding
Quickly highlights areas where students may have gaps in their knowledge	Helps students concentrate on essential terms and ideas within the material

Discover other relevant resources

Fill in the blanks questions Explained

How to create Fill in the blanks questions

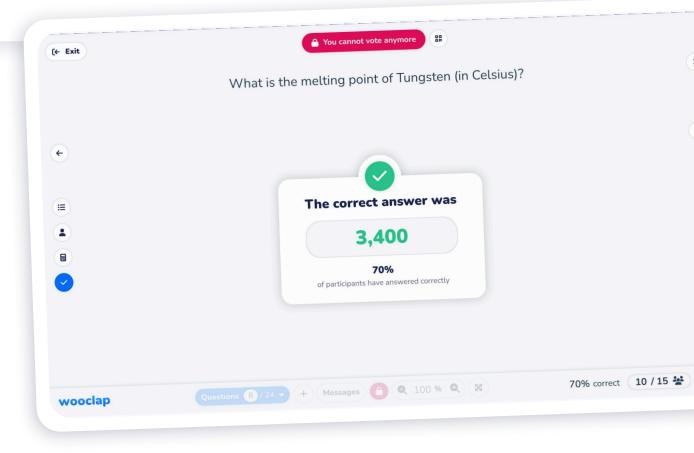




Find a number



The Find a number question type allows students to respond by using numerical values.



1

Explore more resources

How to create a Find a number question

What are the	benefits?
As a teacher	As a student
Evaluates students' ability to find and recognize correct numerical answers	Helps students practice identifying the correct numbers in various contexts
Quickly checks students' accuracy in using specific numbers in calculations or problem-solving	Encourages careful attention to detail when selecting or calculating the right numbers





Sorting



The <u>Sorting</u> question type asks students to arrange items in the correct order.

Go to wooclap.com and use the code WOOQUESTIONSEN	SR .
Arrange in order the process of photosynthesis	t
ATP and NADPH formation	→
Fidélisation	
Water splitting	
Sugar production	
Carbon dioxide fixation	
Regeneration of RubBP	
Light absorption	
Questions 9 / 24 - + Messages 🖨 🗨 100 % 🔍 😫	8 / 15 🔽
	Arrange in order the process of photosynthesis ATP and NADPH formation Fidélisation Water splitting Sugar production Carbon dioxide fixation Regeneration of RubBP

Return to the table of contents

What are the benefits?	
As a teacher	As a student
Helps teachers assess how well students grasp the order or grouping of concepts	Encourages students to think critically about how different ideas or items are related
Reveals students' ability to organize information logically	Helps students remember sequences or categories by actively sorting them

Explore more resources

How to create a Sorting question





Script Concordance Test (SCT)



The <u>Script Concordance Test</u> (SCT) presents students with scenarios and asks them to choose the best response, assessing their ability to apply knowledge to real-world situations.



Script Concordance Test (SCT) questions Explained

What are the benefits?	
As a teacher	As a student
Evaluates students' ability to apply knowledge to practical scenarios	Provides a way to apply theoretical knowledge to realistic situations
Helps teachers understand how students think and make decisions in clinical contexts	Enhances students' ability to make informed decisions based on real-world scenarios

Explore more resources

How to create Script **Concordance Test** (SCT) questions

Wooclap article

"Concordance tests: what, why and how?"







Concordance-based questions (SCT Judgement

The Script Concordance Test Judgment evaluates students' clinical decision-making by asking them to sel the most appropriate response to scenarios, measuring their ability to apply judgment in practical situations.



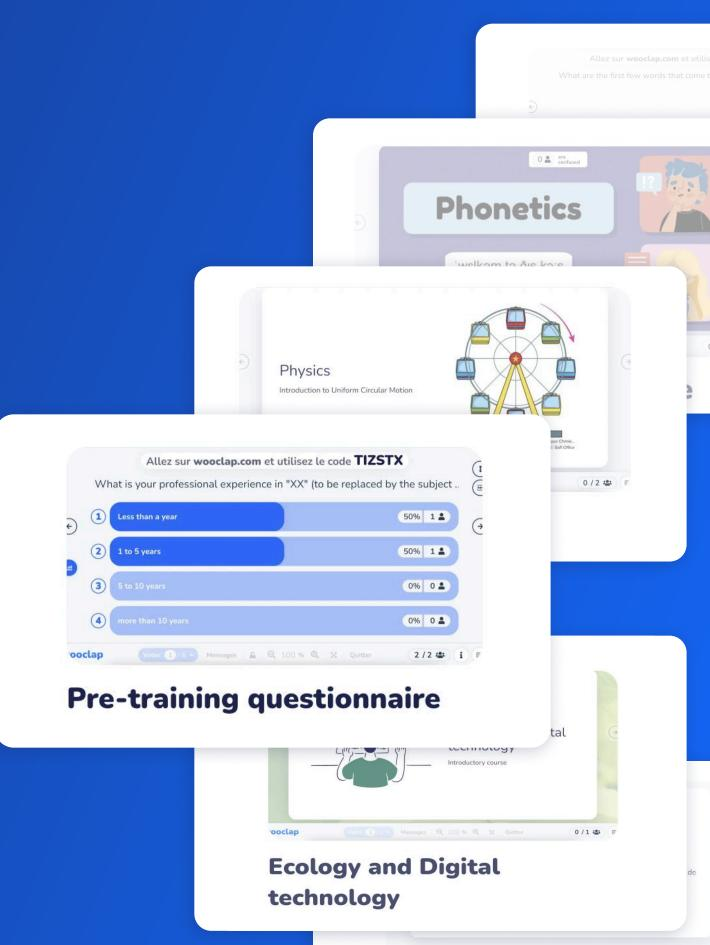
t) 🕕	What are t	t are the benefits?	
	As a teacher	As a student	
es them to work from home a better work-life balance	Provides insights into how students apply their judgment and reasoning in clinical scenarios	Allows students to practice and refine their decision-making skills in real-world clinical situations	
exibility for similar reasons?	Helps pinpoint specific aspects of clinical reasoning where students may need further instruction or practice	Develops their ability to make informed decisions based on realistic scenarios and expert responses	





Want to find out more?

Discover the different Wooclap Models for assessing your students' comprehension.



0 / 2 🚢



Obtain feedback from your students

W Return to the table of contents

Category B



Framework



IDEAL FOR GROUP PROJECTS

The Framework question type provides a partial structure and asks students to complete it, testing their understanding and application of concepts.



What are the benefits?		
As a teacher	As a student	
Work interactively and effectively in teams, with the help of visual support	Take part in an active group discussion guided	
Collect data on specific topics in a structured format	by visual aid	
Easily conduct necessary analyses that rely on visual representation (SWOT, Porter's Forces, Mckinsey's 7s, etc)		

More resources to discover

Explanatory page on Framework question

How to create Framework question





Poll Ģ

IDEAL FOR ICE-BREAKERS

The <u>Poll</u> question type asks students to select an answer from a list of predefined options where there is no correct answer.



What are the benefits?	
As a teacher	As a student
Provides immediate insights into students' opinions or understanding	Allows students to share their views or preferences easily
Increases interaction and participation in class by involving students in real-time responses	Provides immediate feedback on their response and understanding

ate your Poll questions with AI

Explore more resources

Explanatory page on **Poll question**

How to create a **Poll question**

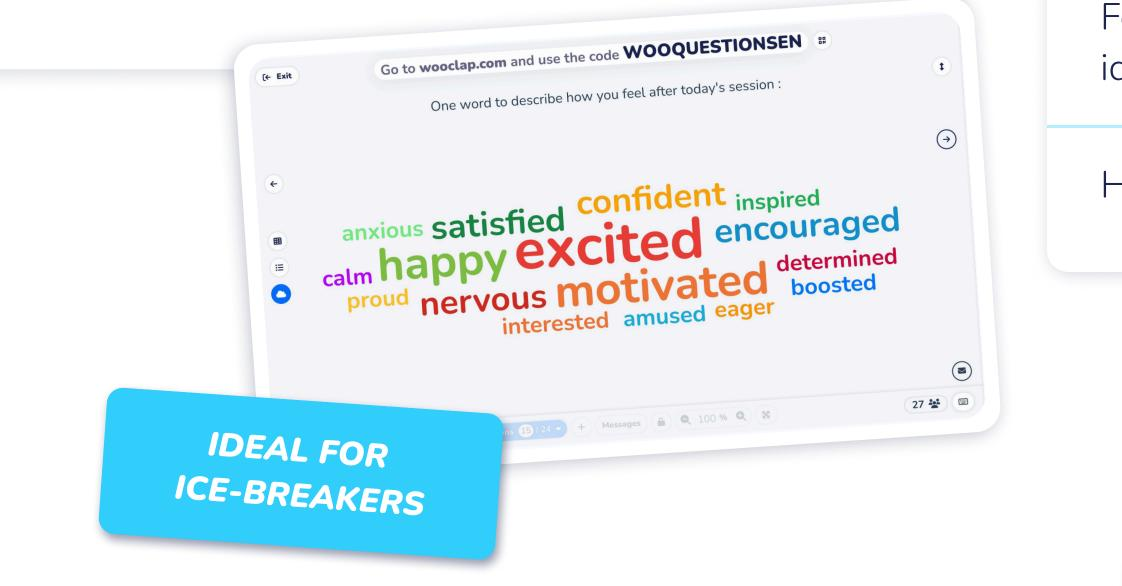




Word Cloud



The Word Cloud question type is a dynamic and colourful visual representation of key words most frequently used by the students.



What are the benefits?		efits?	
	As a teacher	As a student	
Interact with patterns/tre	h a large group and identify nds	Participate anonymously without fear of proposing a	
Foster creativity by presenting the group's ideas visually Highlight the most popular responses		'wrong' response	
		Compare your response	
		in relation to the group's	

Explore more resources

How to create Word **Cloud question**

Wooclap article

"Introduction to Word Clouds"





Brainstorming



IDEAL FOR DISCUSSION

The **Brainstorming** question type allows teams to reflect, exchange ideas or find a solution to a specific problem.

		Your experience with hybr	id learning	4
	1 Advantages	2 Challenges	3 Recommendations	+ Add ca
	Flexibility in learning	hard to maintain focus	create more engagement	
	easier absorption of knowledge	unpredictable technical issues	more flexible deadlines :D	
	can study at my own pace	lack of self-discipline	giving breaks for screen time	
	accessibility			
				•
9				

Explanatory page on Brainstorming question

R NS	What are the	What are the benefits?		
	As a teacher	As a student		
	Effortlessly organise and visualise learner's contributions	Share ideas, contribute and participate in group discussions		
	Encourage collective reflection by gathering students' ideas and suggestions on certain subjects	Develop critical thinking skills		

Explore more resources

Creating a Brainstorming question


Wooclap article

on "Brainstorming"

Wooclap model

"Brainwriting: a brainstorming technique"







Rating



The <u>Rating</u> question type asks students to evaluate a statement, item, or experience by assigning a score or rating on a scale to indicate their level of agreement, satisfaction, or preference.

Explore more resources

Explanatory page on Rating question

How to create Rating question

Wooclap article

"GNFA and its use of the Rating question"

	What are t	he bene	fits?
	As a teacher		As a student
Efficiently assess the level of satisfaction or importance attached to a subject		Easily express your opinions on different indicators	
Encourage self and peer evaluation on the basis of various indicators		<i>Easily</i> reflect and evaluate based on	
Highlight strengths and areas for improvement using "Star Diagram" view			different indicators
			wooclap.com and use the code WOOQUESTIONSEN : r experience with this course : rate the following statements from 1 to 5 (1 = strongly disagree, 5 = strongly agree)
A strongly disagree, 5 = strongly agree) A strongly disagree, 5 = strongly agree A strongly		from this course	
		B Lappreciate the d	ar 1 2 3 4 ifferent teaching tools used in this course 4.6 1 2 3 4
			he training was appropriate 4.3 1 2 3 4 Questions 17/24 + Messages 100 % 100
	wooclap Questions (1)/24 • (+) (Messages) (=) (Q. 100 % Q. (2)) 14/15	wooclap * @	





Priorisation



The <u>Prioritisation</u> question allows the analysis of students' preferences by allocating points in specified order.

[← Exit	Go to wooclap.com and use the code WOOQUESTIONSEN		
ok	hat is most important for your learning development? Distribute points among the tions: give more points to what is most important and fewer points to what is less	following important.	
¢ 1	The flexibility in learning (ability to learn at your own pace)	220 pts	(
٤ (2)	Practical experience (hands-on learning, internships, labs)	198 pts	
JF 3	Mentorship and guidance (constant access to personal and professional guidance)	145 pts	
4	Technology and tools (access to those relevant to respective study fields)	158 pts	
5	Peer collaboration (opportunities to work with and learn from fellow students)	79 pts	
wooclap	Questions 18/24 - + Messages 🔒 🔍 100 % 🔍 😫	8 / 15 2	

What are the benefits?	
As a teacher	As a student
Reveals students'	Helps students organize
understanding of what is	and clarify their thought
most important or	on what is most
relevant in a given context	important
Evaluates students'	Encourages students to
ability to prioritize and	analyze and rank items
make decisions based on	concepts based on their
key criteria	significance or relevance

Explore more resources

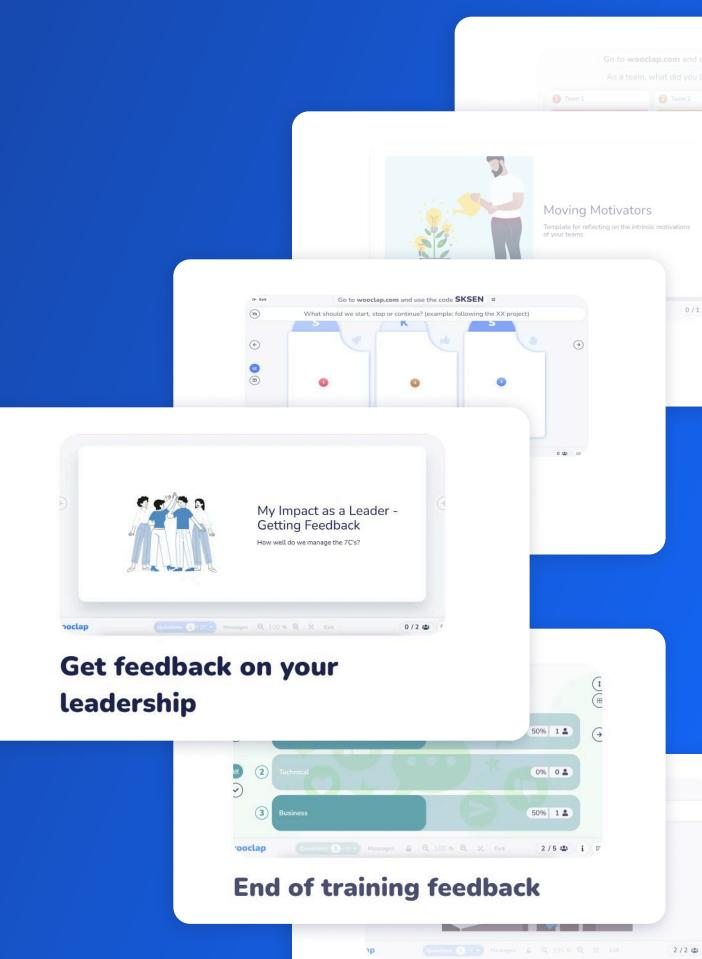
How to create a **Prioritisation question**






Want to find out more?

Discover the different Wooclap Models to get feedback from your participants.











Presenting information

Return to the table of contents

Category C



Audio/Video



The <u>Audio/Video</u> feature allows teachers to add video links as well as MP3 and MP4 files to presentations.



What are the benefits?	
As a teacher	As a student
Maintain learner's attention with a variety of content sources	Be stimulated by different content sources : audio, video
Share key moments through audio or video contents	Focusing attention on a key moment in audio or video content

Explore more resources

Explanatory page on **Audio/Video function**

How to add Audio/Video





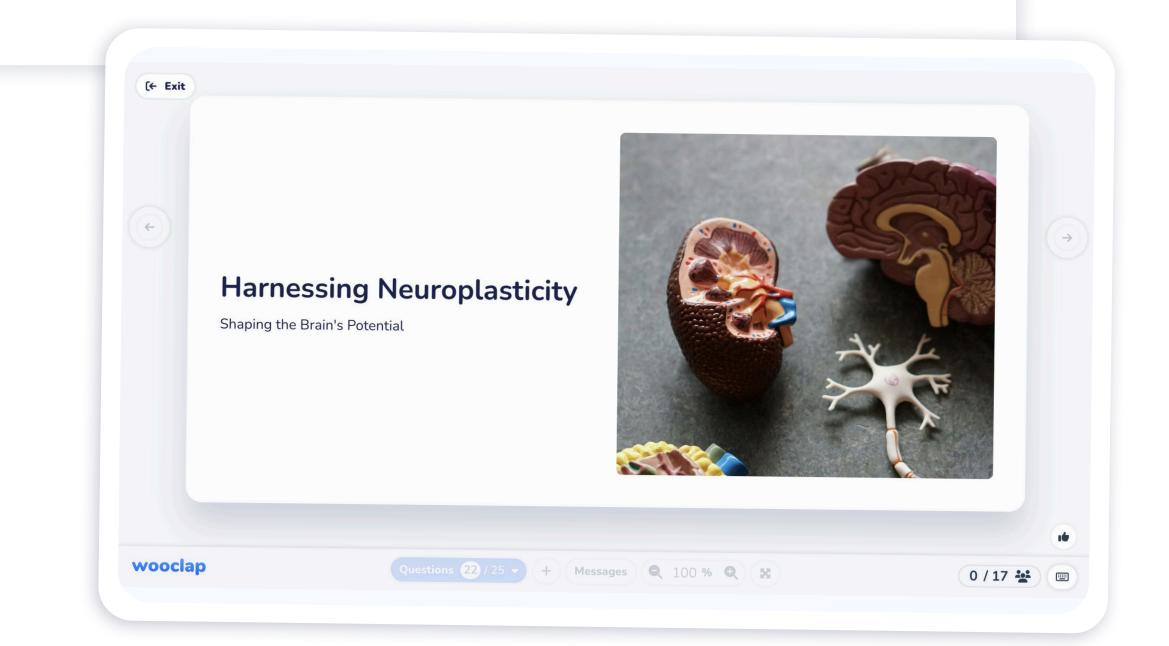


Wooclap Guide





The Slide function can be used to present content, add instructions to a questionnaire, or to explain theoretical concepts to students.



What are the benefits?	
As a teacher	As a student
Provides a clear, visual way to present and organize information, making it easier to explain concepts	Helps students better understand and retain information through visual and organized content
Enhances student engagement through dynamic and interactive content	Provides a useful reference for reviewing and studying key concepts presented in class

Explore more resources

How to add a Slide function

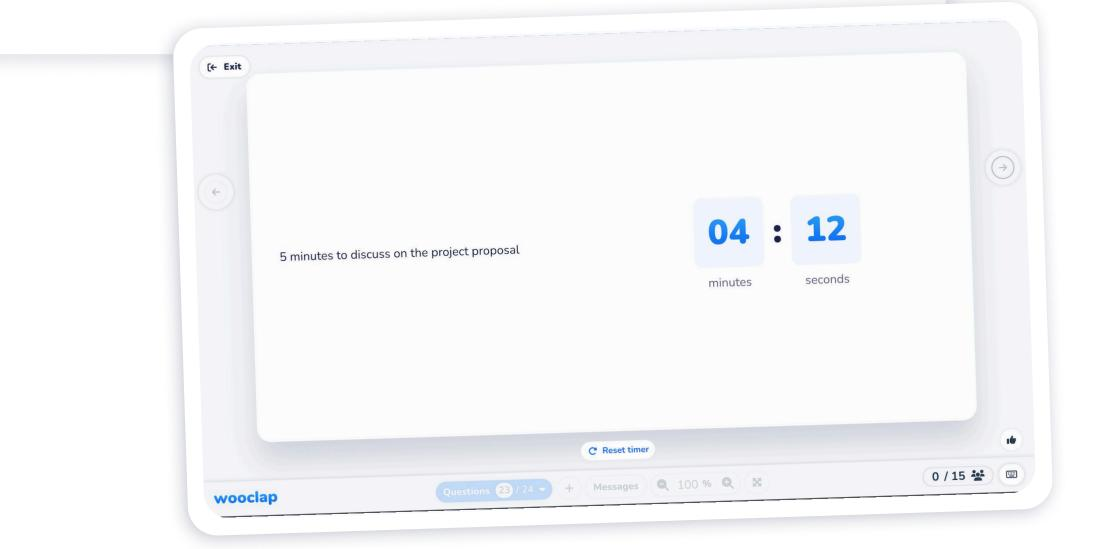




Wooclap Guide

Timer

The <u>Timer</u> function displays a pre-set timer



Explanatory page on Timer function



What are the benefits?		
As a	teacher	As a student
Ensure students adhere to time constraints for a specific exercise	Learn to think within a limited time	
	Learn to structure their work by taking into account the remaining time	

Explore more resources

How to add **Timer function**

Wooclap article

on Timer function

Wooclap model

to test the Timer function





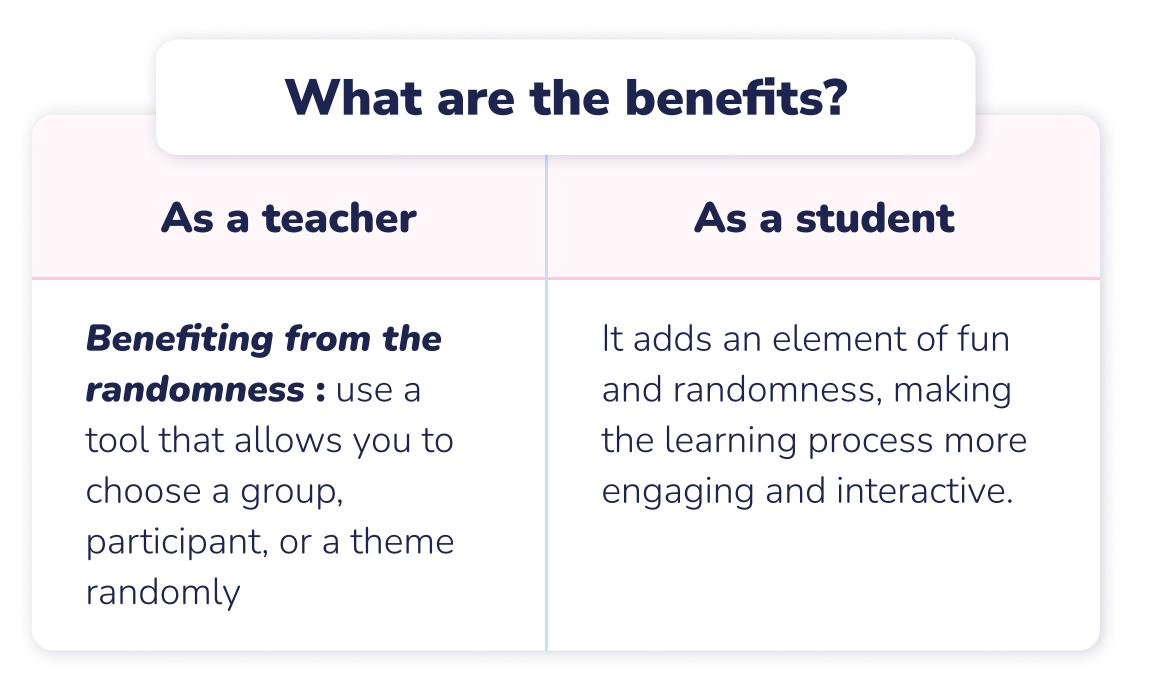


Spin the wheel



The Spin the wheel question type uses a wheel with different options, and respondents spin it to randomly select an answer.





Explore more resources

Explanatory How to add Wooclap Model page on Spin Spin the to test the Spin the wheel wheel the wheel






The Competition mode

To stimulate your students' attention and gamify your presentations, activate the <u>Competition mode</u>!

Since learning should be fun, turn your presentations into a real competition. At the end of the event, you'll get a podium of the best results, along with the names of the students.

Find out more



With <u>Wooclap's team mode</u>, you can divide your students into sub-groups

Dividing an audience into smaller groups allows you to :

- Boost students' motivation
- Challenge students with more complex situations or tasks
- Develop collaboration and communication skills specific to problem solving among students

Find out more



Contact us

Daniel Capriolo-Morris Account Executive

daniel.capriolomorris@wooclap.com (\blacksquare) (+1) 514-291-9014

wooclap

They trust us **UF FLORIDA USC** UNIVERSITY OF SOUTHERN CALIFORNIA Colorado State Duke THE UNIVERSITY OF TENNESSEE KNOXVILLE MICHIGAN STATE UNIVERSIT

Carroll 🐺 College Linn-Benton **Community College BlueRidge** COMMUNITY AND Baylor College of Medicine



FECHNICAL COLLEG